KEDIA ADVISORY

DAILY COTTON REPORT

1 Aug 2024

- COTTON
- COCUDAKL
- KAPAS

Kedia Stock & Commodities Research Pvt. Ltd.



Research Advisory | White Labelling | Digital Marketing

DAILY COTTON UPDATE

1 Aug 2024

KEDIA ADVISORY

Cotton Complex

Commodity	Expiry	Open	High	Low	Close	% Change
COTTONCANDY	30-Sep-24	56980.00	56980.00	56620.00	56860.00	0.34
COCUDAKL	20-Aug-24	2,870.00	2,896.00	2,845.00	2,889.00	1.26
COCUDAKL	20-Sep-24	3,023.00	3,067.00	3,012.00	3,060.00	0.82
KAPAS	30-Apr-25	1,584.00	1,596.00	1,583.00	1,593.50	0.73


International Rates

Commodity	Price	Open	High	Low	% Chg
US COTTON	69.02	68.88	69.27	68.88	0.19
ZCE COTTON	14115.00	14180.00	14190.00	14055.00	0.00
ZCE COTTON YARN	19850.00	19850.00	19850.00	19850.00	0.00
USDINR	83.80	83.82	83.76	83.78	-0.02

Cottoncandy settled up by 0.34% at 56860, driven by a significant decline in cotton acreage in Punjab, Haryana, and Rajasthan. These states reported a total of 10.23 lakh hectares under cotton, a drop from last year's 16 lakh hectares. Punjab's cotton area decreased to 97,000 hectares from its historical norm of up to 7.58 lakh hectares in the 1980s and 1990s. Rajasthan's area under cotton reduced to 4.75 lakh hectares from 8.35 lakh hectares last year, and Haryana's area fell to 4.50 lakh hectares from 5.75 lakh hectares in 2024. Additionally, delays in shipments from the US and Brazil have increased demand for Indian cotton from neighboring countries' mills. A firm trend in cottonseed prices is supporting cotton prices, even as sowing for the kharif 2024 season has commenced in Karnataka, Telangana, and Andhra Pradesh. In Telangana, some chili farmers are likely to switch to cotton due to weak spice crop prices. The 2024/25 U.S. cotton projections show higher beginning and ending stocks, with unchanged production, domestic use, and exports. The season average upland farm price is down to 70 cents per pound, with ending stocks 400,000 bales higher at 4.1 million. Globally, the 2024/25 cotton balance sheet shows increased beginning stocks, production, and consumption, with world trade unchanged. World ending stocks are projected 480,000 bales higher at 83.5 million. Production forecasts are raised based on higher area and yield in Burma. In Rajkot, a major spot market, the price ended at 27256.4 Rupees, down by 0.25%. Technically, the market is under fresh buying with a 1.79% gain in open interest, settling at 171 contracts while prices rose by 190 rupees. Cottoncandy has support at 56660, with a potential test of 56460 levels if breached. Resistance is likely at 57020, with further upward movement possibly testing 57180.

Disclaimer: http://bit.ly/2ziDavw







KEDIA ADVISORY

Spot Rates

Commodity	Location	Price	% Chg
29 mm Cotton	राजकोट	27,256.40	-0.25
29 mm Cotton	कादी	27,130.20	-0.44

Open Interest Snapshot

Commodity	Expiry	% Change	% Oi Change	Oi Status
COTTONCANDY	30-Sep-24	0.34	1.79	Fresh Buying

Technical Chart



BUY COTTONCANDY SEP @ 56700 SL 56400 TGT 57200-57600. MCX

Trading Levels R2 PP S1 Commodity Expiry Close R1 S2 COTTONCANDY 30-Sep-24 56860.00 57180.00 57020.00 56820.00 56660.00 56460.00





Cocudakl 1 Aug 2024

KEDIA ADVISORY

Spot Rates

Commodity	Location	Price	% Chg
Cotton Seed Oilcake	आकोला	2,955.75	0.78
Cotton Seed Oilcake	कादी	3,048.65	0.27

Open Interest Snapshot

Commodity	Expiry	% Change	% Oi Change	Oi Status
COCUDAKL	20-Aug-24	1.26	-0.55	Short Covering
COCUDAKL	20-Sep-24	0.82	-0.17	Short Covering



BUY COCUDAKL AUG @ 2860 SL 2820 TGT 2910-2950. NCDEX

Trading Levels

Commodity	Expiry	Close	R2	R1	PP	S1	S2
COCUDAKL	20-Aug-24	2,889.00	2928.00	2877.00	2877.00	2858.00	2826.00
COCUDAKL	20-Sep-24	3,060.00	3101.00	3046.00	3046.00	3025.00	2991.00

Disclaimer: http://bit.ly/2ziDavw



kediaadvisory.com

in @kediaadvisory

(i) @kediaadvisory



/kediaadvisory

KEDIA ADVISORY

Spot Rates

Commodity	Location	Price	% Chg
Kapas	राजकोट	1,495.05	-0.38
Kapas	कादी	1,489.95	0.21

Open Interest Snapshot

Commodity	Expiry	% Change	% Oi Change	Oi Status
KAPAS	30-Apr-25	0.73	0.22	Short Covering





BUY KAPAS APR @ 1585 SL 1570 TGT 1605-1615. NCDEX


Trading Levels

Commodity	Expiry	Close	R2	R1	РР	S 1	S2
KAPAS	30-Apr-25	1,593.50	1604.00	1599.00	1591.00	1586.00	1578.00



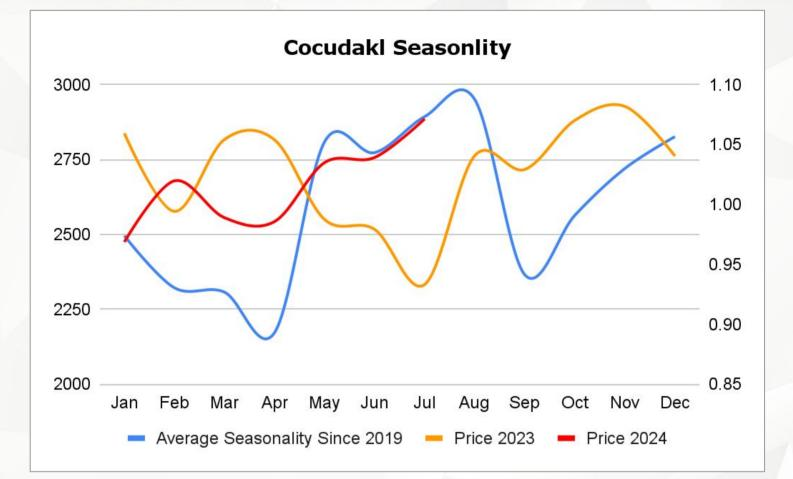


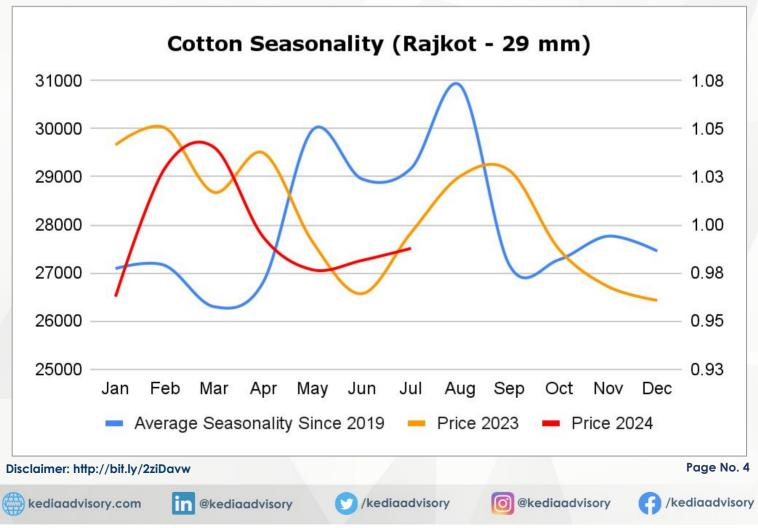
in @kediaadvisory



Seasonality 1 Aug 2024

KEDIA ADVISORY







DISCLAIMER

This Report is prepared and distributed by Kedia Stocks & Commodities Research Pvt Ltd. Our SEBI REGISTRATION NUMBER - INH000006156. for information purposes only. The recommendations, if any, made herein are expressions of views and/or opinions and should not be deemed or construed to be neither advice for the purpose of purchase or sale through KSCRPL nor any solicitation or offering of any investment /trading opportunity. These information/opinions/ views are not meant to serve as a professional investment guide for the readers. No action is solicited based upon the information provided herein. Recipients of this Report should rely on information/data arising out of their own investigations. Readers are advised to seek independent professional advice and arrive at an informed trading/investment decision before executing any trades or making any investments. This Report has been prepared on the basis of publicly available information, internally developed data and other sources believed by KSCRPL to be reliable. KSCRPL or its directors, employees, affiliates or representatives do not assume any responsibility for or warrant the accuracy, completeness, adequacy and reliability of such information/opinions/ views. While due care has been taken to ensure that the disclosures and opinions given are fair and reasonable, none of the directors, employees, affiliates or representatives of KSCRPL shall be liable for any direct, indirect, special, incidental, consequential, punitive or exemplary damages, including lost profits arising in any way whatsoever from the information/opinions/views contained in this Report. The possession, circulation and/or distribution of this Report may be restricted or regulated in certain jurisdictions by appropriate laws. No action has been or will be taken by KSCRPL in any jurisdiction (other than India), where any action for such purpose (s) is required. Accordingly, this Report shall not be possessed, circulated and/ or distributed in any such country or jurisdiction unless such action is in compliance with all applicable laws and regulations of such country or jurisdiction. KSCRPL requires such a recipient to inform himself about and to observe any restrictions at his own expense, without any liability to KSCRPL. Any dispute arising out of this Report shall be subject to the exclusive jurisdiction of the Courts in India.

KEDIA ADVISORY

KEDIA STOCKS & COMMODITIES RESEARCH PVT LTD

Mumbai, India SEBI REGISTRATION NUMBER - INH000006156 For more details, please contact: +91 93234 06035 / 96195 51022 Email: info@kediaadvisory.com

Regd.Off.: 1, 2, 3 & 4, 1st Floor, Tulip Bldg, Flower Valley Complex, Khadakpada Circle, Kalyan-(W), Mumbai-421301